

## وكالة الجامعة -إدارة البيئة الجامعية والصحة المهنية

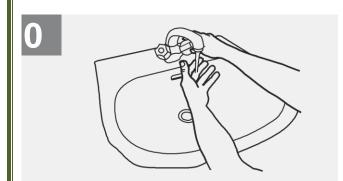
Vice Rectors - Department of the University Environment & Occupational Health -Occupational Health Unit



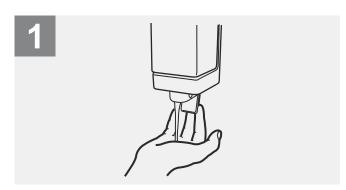
## STEPS OF HAND WASHING

## WASH HANDS WHEN VISIBLY SOILED! OTHERWISE, USE HANDRUB

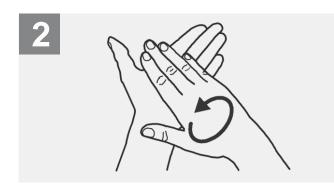
## **Duration of the entire procedure: 40-60 seconds**



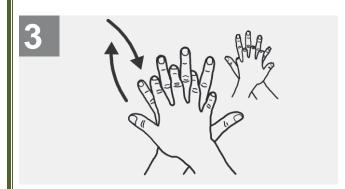
Wet hands with water;



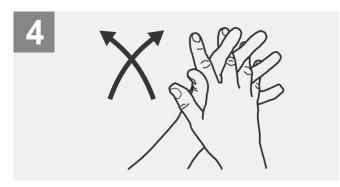
Apply enough soap to cover all hand surfaces;



Rub hands palm to palm;



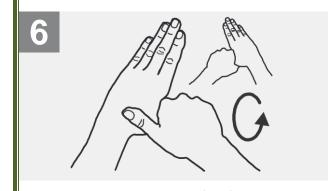
Right palm over left dorsum with interlaced fingers and vice versa;



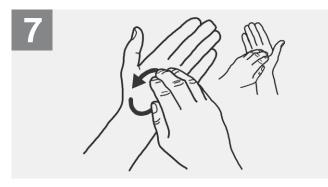
Palm to palm with fingers interlaced;



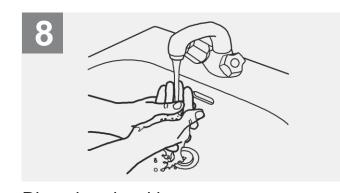
Backs of fingers to opposing palms with fingers interlocked;



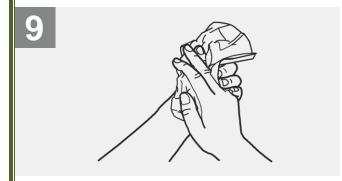
Rotational rubbing of left thumb clasped in right palm and vice versa;



Rotational rubbing, backwards and forwards with clasped fingers of right hand in left palm and vice versa;



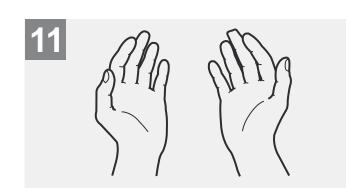
Rinse hands with water;



Dry hands thoroughly with a single use towel;



Use towel to turn off faucet;



Your hands are now safe.